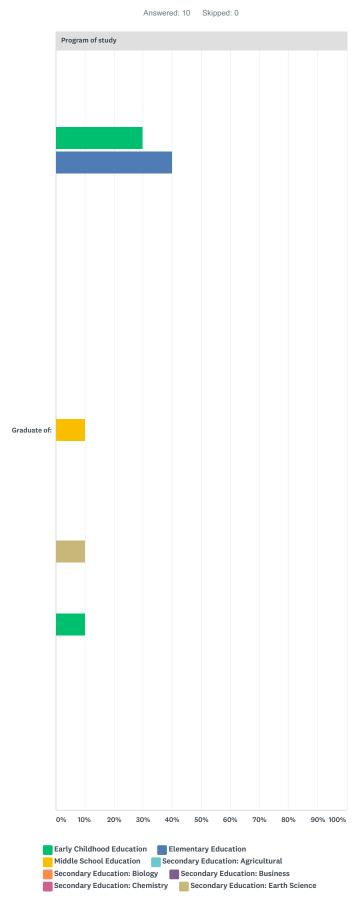
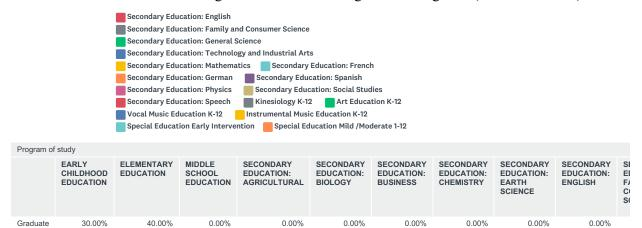
Q1 From the drop-down menu below, please select the program of study in which you received your degree.



Copy of SURVEY OF GRADUATES: College of Education Undergraduate Programs (December 2018)

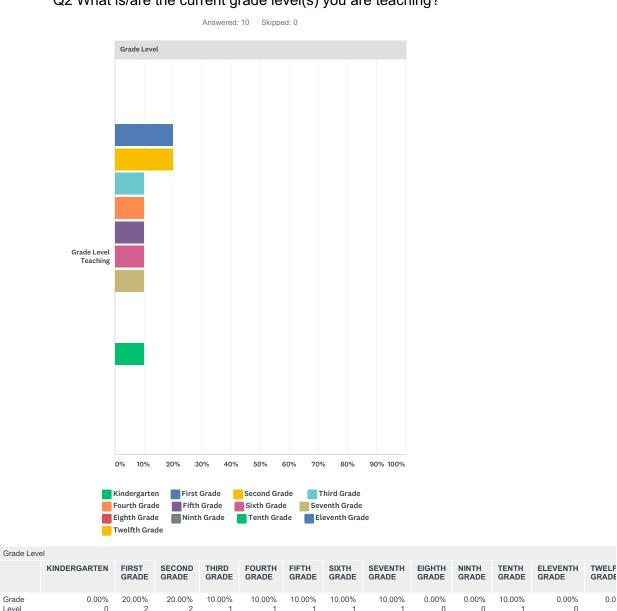


Q2 What is/are the current grade level(s) you are teaching?

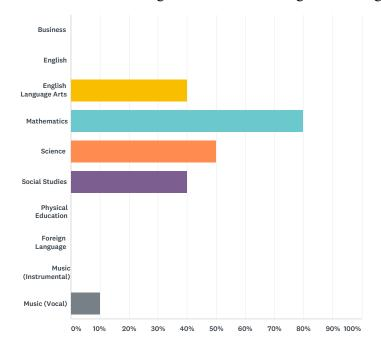
of:

Grade

Level Teaching





Q3 What subject(s) are you you teaching now?





ANSWER CHOICES	RESPONSES	
Business	0.00%	0
English	0.00%	0
English Language Arts	40.00%	4
Mathematics	80.00%	8
Science	50.00%	5
Social Studies	40.00%	4
Physical Education	0.00%	0
Foreign Language	0.00%	0
Music (Instrumental)	0.00%	0
Music (Vocal)	10.00%	1
Total Respondents: 10		


Q4 Please select the name of the school where you are currently teaching from the drop-down menu.



















Copy of SURVEY OF GRADUATES: College of Education Undergraduate Programs (December 2018)								
Names of Schools								
11 / 50								
11 / 50								



























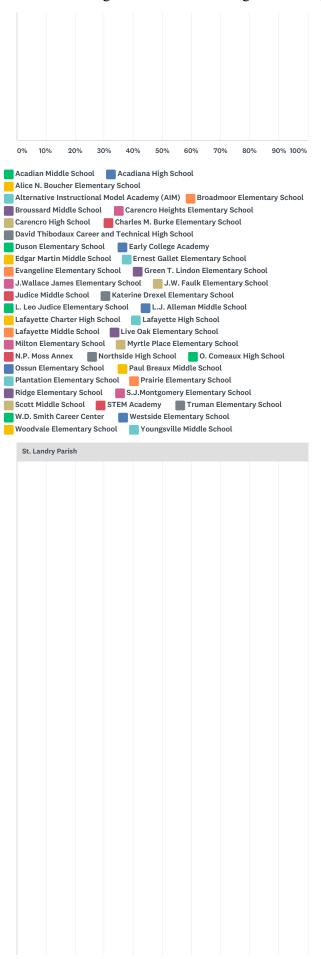



Copy of SURVEY OF GRADUATES: College of Education Undergraduate Programs (December 2018)									
Names of Schools									

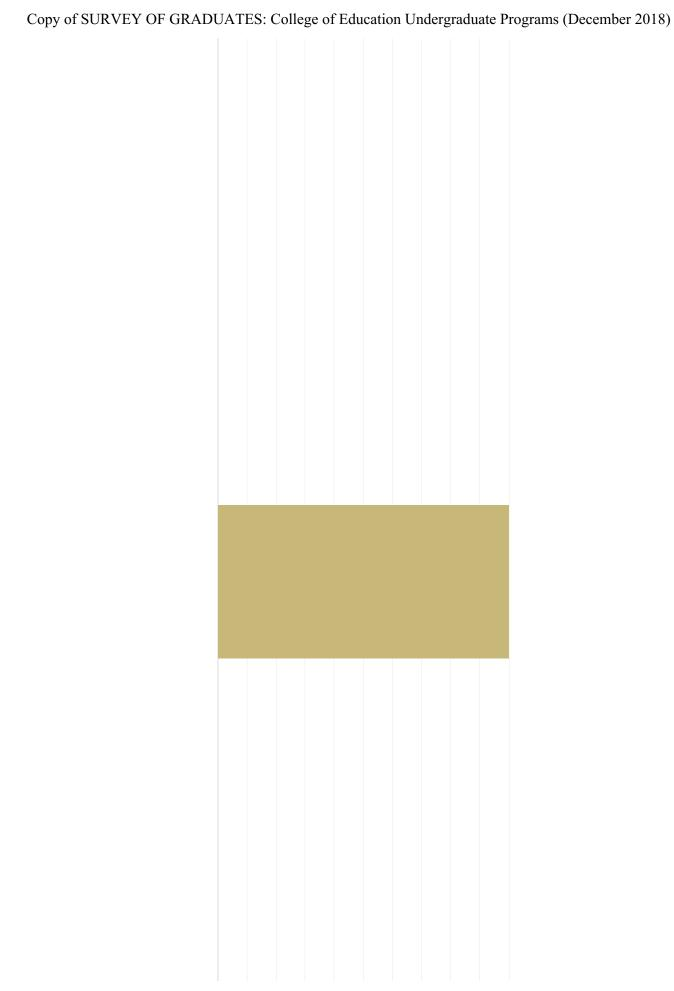



















Copy of SURVEY OF GRADUATES: College of Education Undergraduate Programs (December 2018)								
Names of Schools								
33 / 50								













Copy of SURVEY OF GRADUATES: College of Education Undergraduate Programs (December 2018)										
Names of Schools										











			Erath Hig	gh School	Era	ath Middle S	chool											
			Forked Is	sland/E.Brous	sard	Elem School		Gueydan Hig	gh Sch	iool								
	Indian Bayou Elementary School J.H. Williams Middle School																	
James A. Herod Elementary School Jesse Owens Elementary School																		
	Kaplan Elementary School Kaplan High School																	
Leblanc Elementary School Meaux Elementary School																		
			North Ve	rmillion High	Scho	ol Rene	A. R	ost Middle Sc	hool									
			Seventh	Ward Elemen	tary S	School												
Acadia Pa	rish																	
	CENTRAL		CROWL		BRA			JRCH	EG/			TERWOOD	EVANGEL		IOTA		MARTI	
	RAYNE KINDERGA	RTFN	KINDER	RGARTEN	ELE	MENTARY	POII	NT MENTARY	ELE	MENTARY	ELE	MENTARY	ELEMENT	ARY	ELEMENT.	ARY	PETIJE ELEME	
	KINDLINGA							EITTAIT										
Names		0.00%		100.00%		0.00%		0.00%		0.00%		0.00%	0.	00%	0.	00%		(
of		0		1		0		0		0		0		0		0		
Schools																		
Evangelin	e Parish																	
	BASILE	BAYOU		CHATAIG		EVANGE		JAMES		MAMOU		MAMOU	PINE	VIDR		VILL		W
	HIGH SCHOOL	CHICO	NTARY	SCHOOL	ARY	CENTRAI SCHOOL		STEPHEN		ELEMENT. SCHOOL	ARY	HIGH SCHOOL	PRAIRIE HIGH	SCH	MENTARY	PLA [*]		S ⁻
	SCHOOL	SCHOO		SCHOOL		SCHOOL		SCHOOL	OKI	SCHOOL		SCHOOL	SCHOOL	SCH	OOL	SCH		S
Names	100.00%		0.00%	0	00%	0.	.00%	0.	.00%	0.	.00%	0.00%	0.00%		0.00%	0.	00%	
of	1		0	_	0	-	0	-	0	-	0	0	0		0	-	0	
Schools																		
Iberia Par	ish																	
	ANDERSON	N BEL	LE	CANEVIEW		CENTER		COTEAU		DASPIT RO	AD	DELCAMBR	E DELC	AMBRE	E DELC	AMBRI	E DO	DS
	MIDDLE	PLA		ELEMENTAR		STREET		ELEMENTA	RY	ELEMENTA	RY	ELEMENTA		IENTAR			ST	
	SCHOOL		DLE IOOL	SCHOOL		ELEMENTA SCHOOL	RY	SCHOOL		SCHOOL		SCHOOL	SCHO	OOL	SCHO	OL	ELI SC	
		001	.002			COLIDOL											00	
						4												
						45 /	50											

Names of Schools	0.00%		0.00%	0.00	% 0	0.00%		0.00%		0.00	0	0.0	0%		0.00%		0.00%	
Lafayette	Parish																	
	ACADIAN MIDDLE SCHOOL	ACADI HIGH SCHOO	OL	ALICE N. BOUCHER ELEMENTAR SCHOOL	INST Y MOD	ERNATIVE FRUCTIONA DEL ADEMY (AIN	AL E	ROADMOOF LEMENTAR CHOOL	Y M	ROUSS/ IIDDLE CHOOL	ARD	CARENCR HEIGHTS ELEMENT SCHOOL		CARE HIGH SCHO	OOL	BUR	MENTARY	DAVI THIBI CARE AND TECH HIGH SCHO
Names of Schools	0.00%	0	.00%	0.009	% 0	0.00	0	0.009	% 0	0.0	00%	60.	00% 3		0.00%		0.00%	
St. Landry	/ Parish																	
	ARNAUDVIL ELEMENTA SCHOOL	RY C	BEAU CHENE HIGH BCHOOL	CANKTON MIDDLE SCHOOL		SWELL MENTARY DOL	EAST ELEM SCH	MENTARY	TECH	EER & INICAL CATION	ELI	NICE EMENTARY HOOL	EUN HIGI SCH		EUNICI JUNIOI HIGH SCHOO	R E	GLENDALE ELEMENTA SCHOOL	
Names of Schools	0.0	0%	0.00%			0.00%		0.00%		0.00%		0.00%	100	.00% 1	0.00	0%	0.0	0%
St. Martin	Parish																	
	BREAUX BRIDGE ELEMENTA SCHOOL	RY H	REAUX RIDGE IGH CHOOL	BREAUX BRIDGE JUNIOR HIGH SCHOOL	BREAU BRIDGI PRIMAI SCHOO	E ELEN	AHOUL MENTA DOL		OL	CECILIA JUNIOR HIGH SCHOO	P	PRIMARY	EARLY LEARN CENTE	ING	PARKS MIDDLE SCHOO	P	ARKS RIMARY CHOOL	ST. MARTI PARIS JUVEN TRAIN CENTE
Names of Schools	0.00	0	0.00%	0.00%	0.00	0	0.0	0.0	0%	0.00%	% 0	0.00%	0.0	0	0.00%	% 0	0.00%	0.0
Vermillion	Parish																	
	ABBEVILLE HIGH SCHOOL	PICA ELE SCH			NTARY	EATON P. ELEMENT SCHOOL		ERATH HIGH SCHOOL	ERA MIDI SCH	DLE		(ED ND/E.BROUS I SCHOOL	SARD	HIG	EYDAN 6H HOOL	INDIA BAY ELEI SCH	OU MENTARY	J.H. WILL MIDE SCH
Names of Schools	0.00%		0.00	0% 0	0.00%	C	0.00%	0.00%	0	.00%			0.00%		0.00%		0.00%	

Q5 If your school is not listed on the above drop-down menu, please indicate your school name and district here.

Answered: 4 Skipped: 6

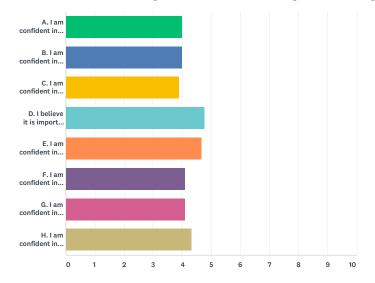
Q6 If you are teaching in a Private or Parochial School, please indicate the name here.

Answered: 2 Skipped: 8

Q7 Indicate below to what extent the College of Education prepared you with the knowledge, skills, and dispositions required to support student learning in the area of planning and preparation.

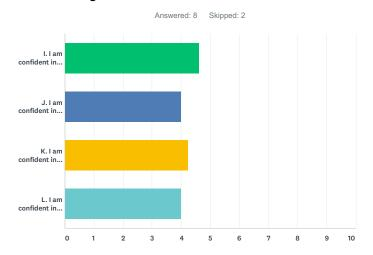
Answered: 9 Skipped: 1

Copy of SURVEY OF GRADUATES: College of Education Undergraduate Programs (December 2018)



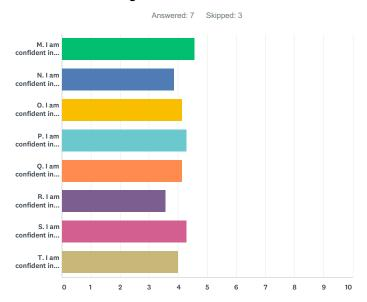
	STRONGLY DISAGREE	DISAGREE	NEUTRAL	AGREE	STRONGLY AGREE	TOTAL	WEIGHTED AVERAGE
A. I am confident in my ability to utilize a variety of effective pedagogical approaches. InTASC 8	0.00%	0.00%	11.11% 1	77.78% 7	11.11% 1	9	4.00
B. I am confident in my ability to plan for varied students' needs within a given lesson. InTASC 2	0.00% 0	0.00%	11.11% 1	77.78% 7	11.11% 1	9	4.00
C. I am confident in my ability to incorporate students' interests into lessons. InTASC 1	0.00% 0	0.00%	33.33% 3	44.44% 4	22.22% 2	9	3.89
D. I believe it is important to connect with students and families beyond the classroom. InTASC 10	0.00%	0.00%	0.00%	22.22% 2	77.78% 7	9	4.78
E. I am confident in my ability to set clear instructional outcomes centered on student learning. InTASC 7	0.00%	0.00%	0.00%	33.33% 3	66.67% 6	9	4.67
F. I am confident in my ability to utilize a variety of resources, including those outside of the school, to support student learning. InTASC 8	0.00%	0.00%	33.33% 3	22.22%	44.44% 4	9	4.11
G. I am confident in my ability to design lessons that support instructional outcomes and reflect important concepts. InTASC 7	0.00%	0.00%	11.11% 1	66.67% 6	22.22% 2	9	4.11
H. I am confident in my ability to design formal and informal assessments.	0.00%	0.00%	11.11% 1	44.44% 4	44.44% 4	9	4.33

Q8 Indicate below to what extent the College of Education prepared you with the knowledge, skills, and dispositions required to support student learning in the area of classroom environment.



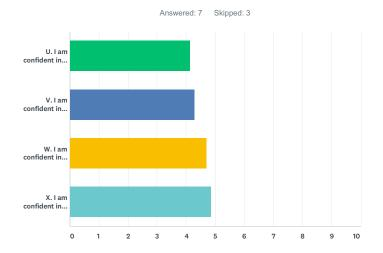
	STRONGLY DISAGREE	DISAGREE	NEUTRAL	AGREE	STRONGLY AGREE	TOTAL	WEIGHTED AVERAGE
I. I am confident in my ability to create an environment of respect and rapport. InTASC 3	0.00%	0.00%	12.50% 1	12.50% 1	75.00% 6	8	4.63
J. I am confident in my ability to foster a classroom environment conducive to student discussion and questioning. InTASC 5	0.00%	0.00%	12.50% 1	75.00% 6	12.50% 1	8	4.00
K. I am confident in my ability to manage classroom procedures. InTASC 3	0.00%	0.00%	25.00% 2	25.00% 2	50.00% 4	8	4.25
L. I am confident in my ability to manage student behavior. InTASC 3	0.00%	12.50% 1	12.50% 1	37.50% 3	37.50% 3	8	4.00

Q9 Indicate below to what extent the College of Education prepared you with the knowledge, skills, and dispositions required to support student learning in the area of instruction.



	STRONGLY DISAGREE	DISAGREE	NEUTRAL	AGREE	STRONGLY AGREE	TOTAL	WEIGHTED AVERAGE
M. I am confident in my ability to clearly communicate content knowledge to students. InTASC 4	0.00%	0.00%	0.00%	42.86% 3	57.14% 4	7	4.57
N. I am confident in my ability to demonstrate and use a variety of questions to scaffold student learning. InTASC 5	0.00%	0.00%	42.86% 3	28.57%	28.57% 2	7	3.86
O. I am confident in my ability to engage students in discussion to support learning objectives. InTASC 8	0.00%	0.00%	28.57% 2	28.57%	42.86% 3	7	4.14
P. I am confident in my ability to intellectually engage students in lessons. InTASC 5	0.00%	0.00%	0.00%	71.43% 5	28.57% 2	7	4.29
Q. I am confident in my ability to support student initiatives to make learning more meaningful or relevant to their needs. InTASC 1	0.00%	0.00%	14.29% 1	57.14% 4	28.57% 2	7	4.14
R. I am confident in my ability to engage students in reflection and synthesis of knowledge. InTASC 8	0.00% 0	14.29% 1	28.57% 2	42.86% 3	14.29% 1	7	3.57
S. I am confident in my ability to use a variety of assessments to adjust instruction to meet students' needs. InTASC 6	0.00%	0.00%	0.00%	71.43% 5	28.57% 2	7	4.29
T. I am confident in my ability to adapt instruction to meet students' needs during a lesson. InTASC 2	0.00%	0.00%	14.29% 1	71.43% 5	14.29% 1	7	4.00

Q10 Indicate below to what extent the College of Education prepared you with the knowledge, skills, and dispositions required to support student learning in the area of professional responsibilities.



	STRONGLY DISAGREE	DISAGREE	NEUTRAL	AGREE	STRONGLY AGREE	TOTAL	WEIGHTED AVERAGE
U. I am confident in my ability to modify instruction based on previous experience and reflections. InTASC 9	0.00%	0.00%	14.29% 1	57.14% 4	28.57% 2	7	4.14
V. I am confident in my ability to communicate effectively with families. InTASC 10	0.00%	0.00%	14.29% 1	42.86% 3	42.86% 3	7	4.29
W. I am confident in my ability to participate in a professional community. InTASC 9	0.00%	0.00%	0.00%	28.57% 2	71.43% 5	7	4.71
X. I am confident in my ability to continue to learn and grow as a professional. InTASC 9	0.00%	0.00%	0.00%	14.29% 1	85.71% 6	7	4.86

Q11 What areas or aspects of your teacher education program do you feel assisted you the most in developing your skills and competencies to support student learning? (list up to three)

Answered: 5 Skipped: 5

Q12 What areas or aspects of your teacher education program do you feel assisted you the least in developing your skills and competencies to support student learning? (list up to three)

Answered: 5 Skipped: 5

Q13 What are some ways the current teacher education program could be improved to better prepare candidates to support student learning?

Please provide an explanation.

Answered: 4 Skipped: 6

Q14 Do you feel you were prepared to teach the subject(s) you presently teach? Please provide an explanation.

Answered: 5 Skipped: 5

Q15 Please note any additional questions, comments or concerns here.

Answered: 0 Skipped: 10

Q16 What is your name? (Optional)

Answered: 3 Skipped: 7

Q17 What are your school email addresses?

Answered: 4 Skipped: 6

ANSWER CHOICES	RESPONSES	
Address 1	100.00%	4
Address 2	0.00%	0

Q18 What are your personal email addresses?

Answered: 4 Skipped: 6

ANSWER CHOICES	RESPONSES	
Address 1	100.00%	4
Address 2	0.00%	0

Q19 What are your contact numbers?

Answered: 3 Skipped: 7

ANSWER CHOICES	RESPONSES	
Cell Phone	100.00%	3
Home Phone	0.00%	0
Work Phone	0.00%	0